CRLC SERIES COMMERCIAL INDOOR LIGHTING



CRLC6-15W-MCT-D CRLC6-15W-MCT-D-WH

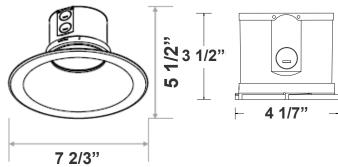
6" LED COMMERCIAL RECESSED LIGHT



Customer Name:

Project Name:

Note: Type:



Ideal for hotel, offices, retail outlets, restaurant, parking garages, conference room, education facilities and more.

7 2/3"(L) X 5 1/2" (D)

Features

- 6" Haze & White Finish TRIM
- MCT: The Switch Is On The Light Engine
- · Mounting Options: Recessed

- 5-Year Warranty
- Lifespan: 50,000 hrs.

Technical Specifications

Electrical:

Voltage: 120-277VAC 50/60Hz

Wattage: 15WPower factor: >0.90Efficacy: 85 LPW

Mechanical:

- 6" Haze & White Finish TRIM
- Mounting Options: Recessed
- Temperature Rating: Designed to Operate in Temperatures 113°F
- No IC-Rated
- Housing Not Required. Two Spring Clips To Hold The Fixture In Place
- Suitable for Damp Locations
- 5-Year Warranty

Lighting:

V C E

Selection:

- MCT: The Switch Is On The Light Engine
- Dimming: 0~10V Dimmable
- Total lumens: 1275LM
- Color Eemperature: 3000K/4000K/5000K
- Color Rendering index: >80
- Lifespan: 50,000 hrs.

Applications:

 Ideal for hotel, offices, retail outlets, restaurant, parking garages, conference room, education facilities and more.

Other Models:

- 20W | 1720LM | CRLC6-20W-MCT-D
- 20W | 1720LM | CRLC6-20W-MCT-D-WH



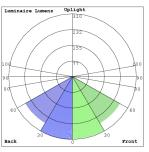


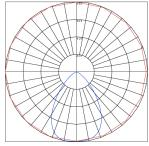






Photometrics: CRLC6-15W-MCT-D





25 20 15 10 5 2fc 1fc 0.5fc 0.1fc 0 5 10 15 20 25

BUG Rating: B1-U1-G0

15W 5000K, Area 25" x 25' Mounting Height: 9'

Other Views:













CRLC-TRM-6

CRLC6-20W-MCT-D

White







=



CRLC6-20W-MCT-D-WH

Performance Table: CRLC6-15W-MCT-D

MODEL NO.	Wattage	Voltage	Lumens	Color Temp.	BUG Rating	LPW
CRLC6-15W-MCT-D	15W	120-277V	1275LM	3000K 4000K 5000K	B1-U1-G0	85
CRLC6-15W-MCT-D-WH						

Sample Ordering

Model Watt Dimming Housing

CRLC6 - 15W - MCT - D -

Accessory:

Blank = No Option For Accessories
RSL6-RI = 6" ROUND ROUGH-IN PLATE, 26" LONG

RSL6-RI-13 = 6" ROUND ROUGH-IN PLATE, 13" LONG Factory-Installed Option:

Blank = No Option For Accessories
OPT-EM-HB1EXT= EXTERNAL EMERGENCY BACK UP BATTERY

Example:

1. CRLC6-15W-MCT-D

(FOR 15W CRLC6 MCT 120-277V)

1. CRLC6-15W-MCT-D OPT-EM-HB1EXT (FOR 15W CRLC6 MCT 120-277V) (EXTERNAL EMERGENCY BACK UP BATTERY)

Blank

WH = WHITE

Accessory:





RSL6-RI-13 6" ROUND ROUGH-IN PLATE, 13" LONG



26"

Factory-Installed Option:



OPT-EM-HB1EXT
EXTERNAL EMERGENCY
BACK UP BATTERY



Phone: (877) 805-2252 | Fax: (877) 805-2252 www.westgatemfg.com

